

## **Movies for Mental Health**

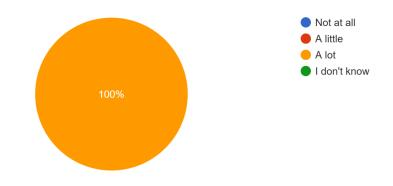
Post-Workshop Evaluations

#### Vancouver Island University December 2, 2022

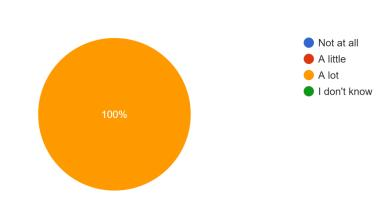
Approximate maximum attendance: 13 Number of evaluations: 3

In your opinion, did this workshop raise awareness about the mental health impacts of sexual violence?

3 responses

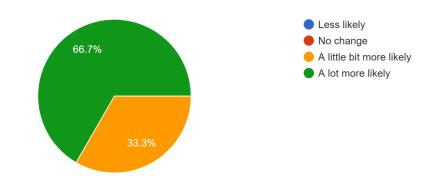


In your opinion, did this workshop help you confront and address stigma related to sexual violence and its mental health impacts? <sup>3</sup> responses

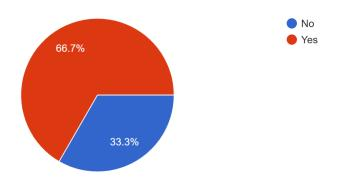




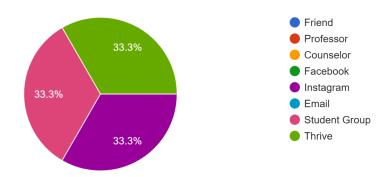
After this event, are you more or less likely to take action to support yourself or others when it comes to healing from sexual violence? <sup>3</sup> responses



Did you learn about new resources related to mental health and sexual violence? <sup>3</sup> responses



### How did you hear about this event? <sup>3</sup> responses





What types of tools or action do you think you might now take to support healing from sexual violence for yourself or others?

- Let them know I'm there for them even if they don't want the help.
- I want to reach out to the Haven society now

#### What was your main takeaway?

- Mental Health is important, and we should share this with everyone.
- Sexual violence can happen to anyone, and there is no wrong healing process

#### If you were telling a friend about this workshop, you would describe it as:

- Insightful, a safe place.
- Inspiring but possibly triggering

#### How might you use what you learned today?

- Definitely will help me next time I meet someone that needs help.
- I will share knowledge about resources

# What are the biggest barriers to your mental wellness and/or receiving mental health support?

- Would love to see some more sharing groups.
- Availability of resources (wait times)

### How can we improve this event in the future?

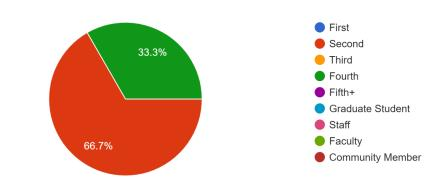
- More promotion! Not enough people came which is sad as this was great.
- Maybe include an audio clip of how the support services respond to a call and follow up with process and confidentiality of call



Major	
Graphic Design	1
Psychology	1

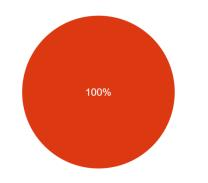
Year

3 responses



Gender

3 responses







#### Ethnicity

3 responses

Asian/Asian American		—1 (33.3%)		
Black/African/African American	—0 (0%)			
Indian / South Asian	—0 (0%)			
Middle Eastern	—0 (0%)			
Indigenous / Native American	—0 (0%)			
White / Caucasian				2 (66.7%)
Hispanic / Latinx	—0 (0%)			
Pacific Islander	—0 (0%)			
	0	1	2	2